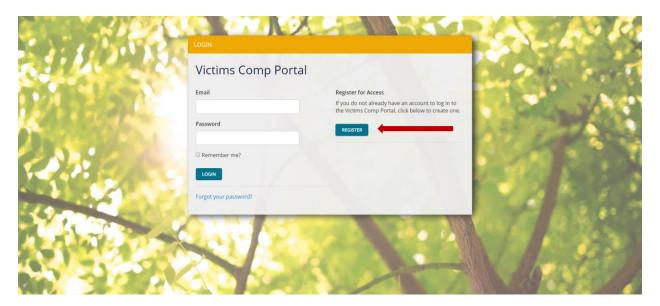
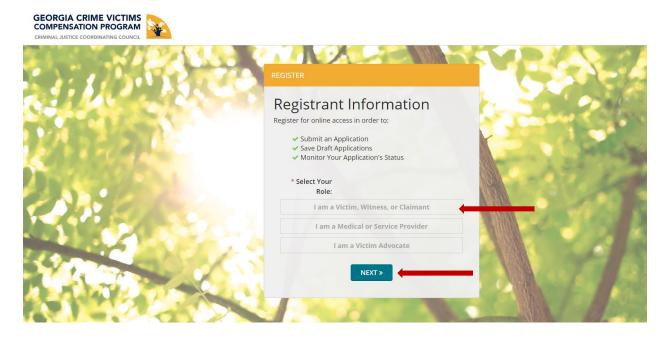
Instructions on how to register for the Victims Comp Portal if you are a Victim or Claimant.



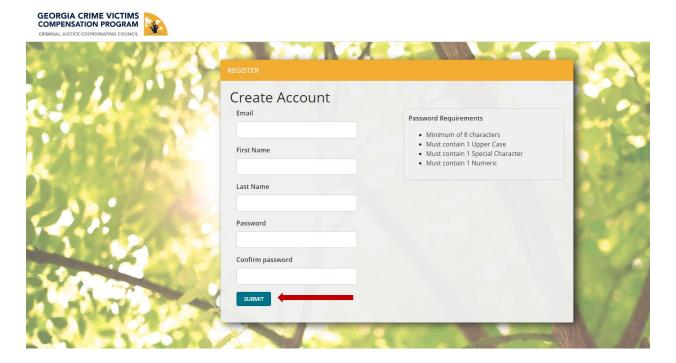
STEP 1: Register at https://victimscompportal.cjcc.ga.gov/Account/Register



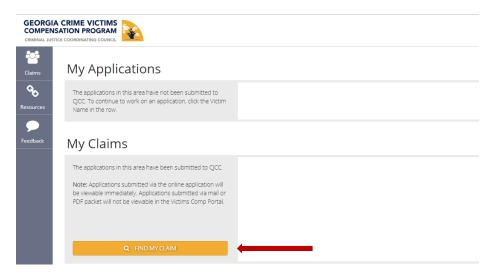
STEP 2: Select the I am a Victim, Witness, or Claimant option and click Next



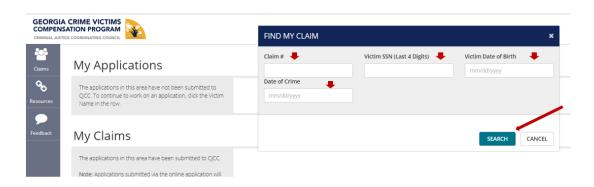
STEP 3: Complete all the fields on this screen and click Submit



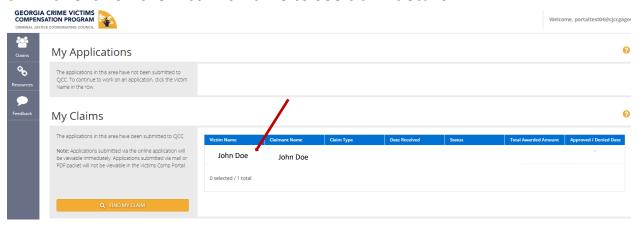
STEP 4: Click on Find My Claim



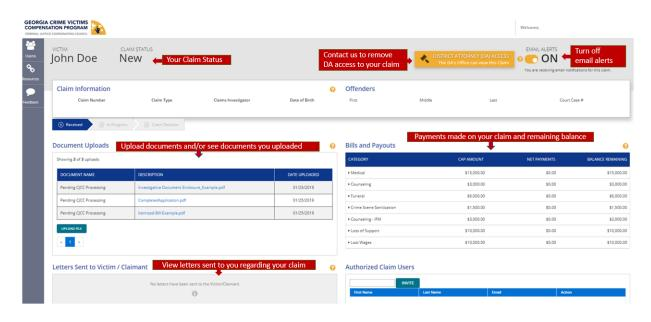
STEP 5: When the "Find My Claim" box comes up put in the Claim Number, Last 4 Digits of Victim's SSN, Victim's DOB, and Date of Crime then click Search



STEP 6: Click on the Victim's Name to see claim details.



STEP 7: After you click on the Victim's name you will be on a screen that looks like this.



If you have any questions regarding the Georgia Crime Victims Compensation Program or the Victims Comp Portal, contact us at 404-657-2222 or by email at VictimsCompPortal@cjcc.ga.gov.