#### Criminal Justice Coordinating Council

#### THE STATE OF GEORGIA

#### VICTIM SERVICES STATISTICAL REPORT (VSSR) HOW-TO GUIDE



## CJCC VSSR How-To Guide Overview



The following pages are designed to assist you with completing the Criminal Justice Coordinating Council (CJCC) Victim Services Statistical Report (VSSR).

The VSSR is a quarterly report administered by CJCC that collects victim services data on a county level by victimization type. It is a required report for all VOCA, VAWA, and SASP award subgrantees. These data are used for the following: to complete federal reports, monitor the use of grant funds, help improve services, identify areas of need throughout the State, and to substantiate continued and increased federal funding.

To assist with completing the VSSR, this document will provide helpful tips and show you how to:

- Navigate the Report
- Calculate your Grant Percentage(s)
- Complete the Services Grids
- Complete the Service Units Grids
- Complete the Demographic Grids Age, Gender, Race, Disability
- Complete the Underserved Population Section

For more detailed information about the VSSR, please refer to the VSSR Guide and webinars available on the <u>CJCC Website</u>.

#### Navigating the Report



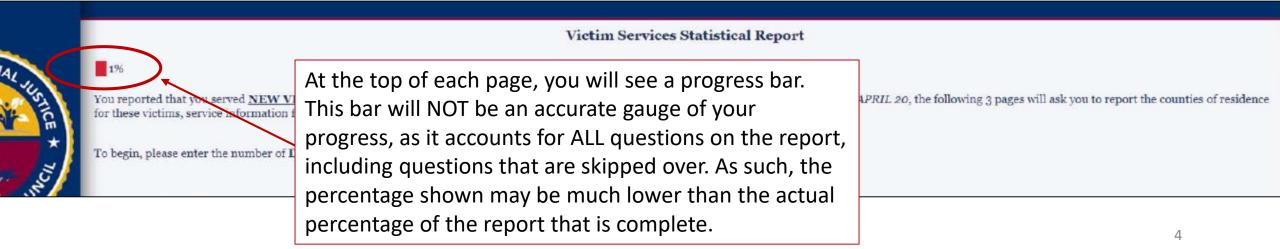
# CJCC | Report Layout



The VSSR is broken into 4 main sections:

- New Victims
- Existing Victims
- Secondary Victims (Matches format of New and Existing sections)
- Underserved Populations (Based on the new, existing, and secondary victims reported.)

\*Note: In Quarter 4, VOCA recipients also have to answer questions regarding Agency Capacity, Victims Compensation, and general narratives.



#### Calculating Grant Percentages



# CJCC Grant Percentages



#### What Are Your Grant Percentages?

UST	RI	ICT	TO	N
				STRUCTIO

If your agency receives funding to provide direct victim services through VOCA, VAWA and/or SASP, you must report the percentage of each funding source relative to your agency's overall budget. If you receive victim assistance fur Act (FVPSA), state grants (i.e., State Domestic Violence and/or Sexual Assault funds), and/or 5% funds, you will need to report those percentages as well. The total of all percentages combined should NOT total more than 100%.

Example: Your agency's budget breakdown is the following:

- VOCA Grant 35%
- SASP Grant 5%
- VAWA 15%
- State Sexual Assault Grant 10%
- United Way 10%
- Major Events 15%
- 5% Funding 10%

0

Previous

Next

You should report 35% for VOCA, 5% for SASP, 10% for 5 percent, 10% percent for State Sexual Assault, and 15% for VAWA. Please remember you will now be submitting agency-wide data regardless of the funding source when entering data.

Please enter your **VOCA** grant percentage in reference to your overall agency's budget, if you do not have this grant please enter o :

These
percentages
should be
based on your
total DIRECT
VICTIM
SERVICES
BUDGET

Please enter your <u>VAWA</u> grant percentage in reference to your overall agency's budget, if you do not have this grant please enter o :

#### Please enter your **SASP** grant percentage in reference to your overall agency's budget, if you do not have this grant please enter o :

Please enter your State Domestic Violence grant percentage in reference to your overall agency's budget, if you do not have this grant please enter o :

Please enter your State Sexual Assault grant percentage in reference to your overall agency's budget, if you do not have this grant please enter o :

Please enter your FVPSA grant percentage in reference to your overall agency's budget, if you do not have this grant please enter o :

#### Please enter your 5% grant percentage in reference to your overall agency's budget, if you do not have this grant please enter o :

ace fur 6. ton and Serv





Agencies should report on agency-wide data on all victims who were provided with direct services, <u>regardless of funding source and program type</u>. Using the percentages report, CJCC will prorate the data on the agency's behalf to determine the number of victims served by grant type.

To calculate your grant percentage:

- First, determine your total direct victim services budget for your agency.
- Then, determine the amount of each CJCC grant awarded.
- Divide the amount of the CJCC grant by the total direct victim services budget amount.
- This percentage is your grant percentage.

#### Example:

So, let's say your overall victim services budget is \$100,000: your agency was awarded \$25,000 for VOCA, \$25,000 for VAWA, and the remaining \$50,000 in your victim services budget comes from United Way and general donation funds. Your agency has both a Domestic Violence program, as well as a Sexual Assault Center. When reporting, you will submit data for both programs in one report, and you will input 25% as the grant percentage for your VOCA award and 25% as the grant percentage for your VAWA award.

#### Completing Grids – New Victims







Unknown	D Chatham	Elbert	Jasper	Muscogee	I Taylor
Out Of State	Chattahoochee	Emanuel	Jeff Davis	Newton	Telfair
Statewide	Chattooga	Evans	Jefferson	Oconee	Terrell
	Cherokee	Fannin	Jenkins		Thomas
Appling	Clarke			Oglethorpe	Tift
Atkinson		Fayette	Johnson	Paulding	
Bacon	Clay	Floyd	i Jones	Peach	Toombs
Baker	Clayton	Forsyth	Lamar	Pickens	I Towns
🔲 Baldwin	D Clinch	🔲 Franklin	Lanier	Pierce	Treutlen
Banks	D Cobb	Fulton	Laurens	💷 Pike	III Troup
Barrow	💷 Coffee	Gilmer	💷 Lee	Polk	💷 Turner
Bartow	Colquitt	Glascock	Liberty	💷 Pulaski	Twiggs
💷 Ben Hill	💷 Columbia	🔲 Glynn	💷 Lincoln	💷 Putnam	Union Union
Berrien	🗉 Cook	🔲 Gordon	Long	Quitman	💷 Upson
💷 Bibb	Coweta	Grady	Lowndes	💷 Rabun	🕼 Walker
Bleckley	Crawford	Greene	💷 Lumpkin	💷 Randolph	💷 Walton
Brantley	D Crisp	Gwinnett	💷 Macon	Richmond	💷 Ware
Brooks	Dade 💷	Habersham	💷 Madison	Rockdale	Warren
🔍 Bryan	Dawson	🖯 Hall	🔲 Marion	Schley	U Washington
Bulloch	Decatur	Hancock	🔲 McDuffie	Screven	🔲 Wayne
Burke	💷 DeKalb	🔲 Haralson	McIntosh	Seminole	💷 Webster
Butts	Dodge	🔲 Harris	Meriwether	Spalding	Wheeler
Calhoun	Dooly	Hart	Miller	Stephens	White
Camden	Dougherty	🔲 Heard	Mitchell	Stewart	Whitfield
Candler	Douglas	Henry	Monroe	Sumter	Wilcox
Carroll	Early	Houston	Montgomery	Talbot	Wilkes
Catoosa	Echols	Irwin 🛛	I Morgan	Taliaferro	Wilkinson
Charlton	Effingham	Jackson	Murray	Tattnall	Worth



This section refers specifically to **your** agency's service area. Questions pertaining to your clients county of residence will follow. Please note that "Statewide" should not be selected unless your service areas is 15 or more counties.

Choose the appropriate reporting period(s). Up to 1 VOCA and/or 1 VAWA quarter can be selected together.

VOCA Q1 (Octi-Dec3) DUE BV.AN.20 VOCA Q2 (Janı-Mar3ı) DUE BV.APRIL 20 VOCA Q3 (Aprili-Jume30) DUE BV.DULY 20 VOCA Q4 (July 1 - Sept30) DUE BV OCT 20 VAWA/SASP Q2 (Aprili-Jume30) DUE BV.JULY 20 VAWA/SASP Q3 (July1-Sept30) DUE BV.JULY 20 VAWA/SASP Q3 (July1-Sept30) DUE BV.OCT 20 VAWA/SASP Q4 (Octi-Dec 31) DUE BV.AN.20

Please select the type of clients you served during this reporting period. Please select all that apply.

New Victims
 Existing Victims
 Secondary Victims: Non-Offending Caregiver, Collateral Victims Of Sexual Assault, Survivors of Homicide

Please select this option if any of your new, existing, and/or secondary victims served during this reporting period belongs

Underserved Populations (Homeless, Immigrants/Refugees/Asylum Seekers, Victims with Limited English Proficiency, Lesbian/Ga

Please enter the TOTAL NUMBER of Anonymous Continues Received During the Reporting Period.

Anonymous contacts are only those with no demographic information, but have received a service.



Victim Services Statistical Report

0%

IT'S ALL ABOUT YOUR NEW VICTIMS

In this section, you will select which victimizations your agency served during **VOCA Q2** (Jan1-Mar31) *DUE BY APRIL 20*, **VAWA/SASP Q1** (Jan1-Mar31) *DUE BY APRIL 20*. The victimizations have been grouped thematically to help break up the grids within this report. We know all agencies do not serve every type of crime victim. Therefore, we have split up the types of victims for crimes against persons into the following categories: (please only select the victimization groupings that apply to you).

VIOLENT CRIMES: Please select the group of NEW VICTIMS you served

VIOLENT CRIMES AGAINST A PERSON: Assault/Battery, DUI/I (Domestic/International)

- VIOLENT CRIMES AGAINST CHILDREN: Child Physical Abuse,
- VIOLENT CRIMES AGAINST WOMEN: Domestic Violence, See
- OTHER VIOLENT CRIMES: Adults Molested as Children, Human
- VIOLENT CRIMES AGAINST ELDERS: Elder Abuse (Financial) of
   PROPERTY CRIMES: Arson, Burglary, Larceny, or Identity Theft



If you have served new victims, victimizations have been grouped thematically to help break up the grids. We know all agencies do not serve every type of crime victim. Therefore, we have split up the types of victims for crimes against persons into these categories.

20? You may select more than one grouping. nce (Domestic/International), OR Terrorism

Abuse





Victim Services Statistical Report

Welcome to the <u>Violent Crimes Against a Person</u> Section for <u>NEW VICTIMS</u>. You indicated that you served **NEW VICTIMS** of **VIOLENT CRIMES AGAINST A PERSON**. Within this group, please select the victimizations you served during **VOCA Q2** (Jan1-Mar31) *DUE BY APRIL 20*, **VAWA/SASP Q1** (Jan1-Mar31) *DUE BY APRIL 20*. If you did not provide any services for NEW VICTIMS of these victimizations, please select the Previous button at the bottom of the page and uncheck the <u>box marked Violent Crimes Against a Person</u>

- Assault/Battery
- DUI/DWI Crash
- Other Vehicular Victimization
- Robbery

0%

- Kidnapping
- Violation of Court Order
- Mass Violence (Domestic/International)
   Terrorism (Domestic/International)



Before each section, you are asked whether you served any of the types of crime victims in the broader crime categories you previously selected.

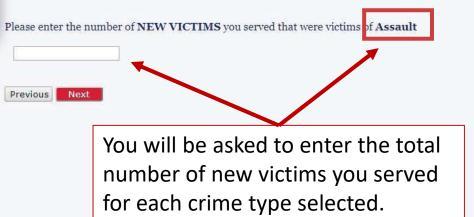




Victim Services Statistical Report

You reported that you served **NEW VICTIMS** of **Assault** for **VOCA Q2** (Jan1-Mar31) *DUE BY APRIL 20*, **VAWA/SASP Q1** (Jan1-Mar31) *DUE BY APRIL 20*, the following 3 pages will ask you to report the counties of residence for these victims, service information for these victims, and demographic information about these victims.

To begin, please enter the number of Assault victims you provided services to during this reporting period and then click next.





ASSAULT NEW VICTIMS-PAGE1

<ul> <li>Appling</li> <li>Atkinson</li> <li>Bacon</li> </ul>	<ul> <li>Cherokee</li> <li>Clarka</li> <li>Clay</li> <li>Clayton</li> <li>Clinch</li> </ul>	<ul> <li>Floyd</li> <li>Frankis</li> </ul>	<ul> <li>Lanier</li> <li>Laurens</li> </ul>	<ul> <li>Pickens</li> <li>Pierce</li> <li>Pike</li> <li>Polk</li> <li>Pulaski</li> </ul>	Treuten Troup Turner Twiggs Union	
Baldwin Banks Barrow Barrow Ben Hill Berrien Bibb Bleckley Brantley Brooks Bryan Bulloch Burke Burke Burke Burke Burke Calhoun Candler Carroll Catoosa Charlton Charlton	Cobb Cobb Coffee Colquitt Columbia Columbia Cook Coweta Crawford Crisp Dade Dawson Decatur Decatur Decatur Decatur Decatur Dougles Early Echols Ethingham Elbert Emanuel Evans	<ul> <li>Hall</li> <li>Hancock</li> <li>Haralson</li> <li>Harris</li> <li>Hart</li> <li>Heard</li> </ul>	Lee Nierty Long Lowndes Lumpkin Macon Marion McDuffie McIntosh McIntosh Mitchell Monroe Montgomer Mongan Murra Murra Murra Murra Oconee Oglethorpe Paulding	<ul> <li>Putnam</li> <li>Quitman</li> <li>Rabun</li> <li>Randolph</li> <li>Richwond</li> <li>Rockdale</li> <li>Schley</li> <li>Screven</li> <li>Seminole</li> <li>Spalding</li> <li>Stevnens</li> <li>Sewart</li> <li>Sunter</li> <li>Taliaferro</li> <li>Tatnall</li> <li>Taylor</li> </ul>	The services and counties selected on this page determines the columns and rows on the Services and Service Units Grids on the Services page.	
Chattooga	Fannin DID YOU PROOPANIMENT to COMPANIMENT TO COMPANIMENT.	DilDE? Please s	Peach elect the <u>SERVICE</u> lical Care	<ul> <li>Towns</li> <li>Syou provided</li> <li>Cr</li> </ul>	ALL NEW VICTIMS of Assault of s Coordination If you served any anonymous contacts, use the Unknown of for county and the proceeding demographic questions.	ption

- Assistance Applying for LANF/Government Benefits
- Assistance Applying for Victims Compensation
- Assistance Placing Animals in Distress
- Assistance with Restitution
- Child or Dependent Care Assistance

- Emergency Legal Assistance Group Therapy
- Immigration Assistance-Attorney Immigration Assistance-Advocate
- Services Performance of Forensic Interview
  - Prosecution Interview Advocacy or Accompaniment

Performance of Initial Forensic Medical Exam

Performance of Follow-Up Forensic Medical Exam



- rt, and Resources Available (Non-Victim Service
- rt, and Resources Available (Other Victim Service

13

- Relocation Assistance
- Safe Housing
- Support Group
- Therapy from a Licensed Clinician/Counselor
- Transitional Housing



AGE DEMOGRAPHICS: Please select the AGE categories of the NEW VICTIMS served for Assault during VOCA Q2 (Jan1-Mar31) DUE BY APRIL 20, VAWA/SASP Q1 (Jan1-Mar31) DUE BY APRIL 20,

1	o-4 Years
0	5-12 Years
1	13-17 Years
印	18-24 Years
8	25-29 Years
1	30-34 Years
3	35-39 Years
1	40-44 Years
	45-49 Years
1	50-54 Years
	55-59 Years
	60-64 Years
Ð	65 or Older
0	Unknown Age

Select each of the demographic qualities that apply to your new victims. These will be utilized in the upcoming grids.

RACE DEMOGRAPHICS: Please select the RACE categories of the NEW VICTIMS served for Assualt during VOCA Q2 (Jani-Mar31) DUE BY APRIL 20, VAWA/SASP Q1 (Jani-Mar31) DUE BY APRIL 20.

African American (Black)

🔲 Asian

💷 American Indian/Alaska Native

Caucasian (White)

Hispanic/Latino

💷 Multiracial

Native Hawaiian Or Other Pacific Islander

Other Race

💷 Unknown Race

GENDER DEMOGRAPHICS: Please select the GENDER categories of the NEW VICTIMS served for Assault during VOCA Q2 (Jan1-Mar31) DUE BY APRIL 20, VAWA/SASP Q1 (

🔲 Male

Female

Transgender

💷 Unknown Gender

DISABILITY DEMOGRAPHICS: Please select the DISABILITY categories of the NEW VICTIMS served for Assault during VOCA Q2 (Jan1-Mar31) DUE BY APRIL 20, VAWA/SASP Q1 (Jan1-Mar31) DUE BY APRIL 20, When finished, click on NEXT to proceed.

- Cognitive/Physical/Mental
- Deaf/Hard of Hearing

Not Disabled

Unknown Disability

## CJCC | Services Page – New Victims

Previous

Next



Please report the number of <u>NEW VICTIMS</u> who received each <u>SERVICE</u> below for each county listed for VOCA Q2 (J NEXT at the bottom of the page to proceed.	The Services Page is made up of both the	20. When done, click
	Services Grid and the Service Units Grid.	
Please remember, the total for each columns in this grid should be less than or equal to the total number equal to the total number of victims reported for this victimization.	The Services Grid will always appear at the	e at least at least
	top of the page.	
Also, keep in mind that you entered you served 14 victims of Assault:		_
Advocacy or Accompaniment to Emergency Medical Care Advocacy or Accompaniment to For Assault/Battery	rensic Medical Exam or Forensic Interview Services G	irid
Floyd		
For each service listed below, please report the <b>TOTAL NUMBER OF SERVICE UNITS</b> provided to all <u>NEW VICTI</u> Mar31) <i>DUE BY APRIL 20</i> . When finished, click on <b>NEXT</b> to proceed. Note: since one victim could have received multiple services, your <b>TOTAL NUMBER OF SERVICES</b> for each service		SASP Q1 (Jan1-
Please remember, the total for each column in this grid should be greater than or equal to the correspon the crisis line column on the service grid above, the crisis line column in the service units grid below sho		tal of 10 victims in
the crisis fine column on the set vice grit above, the crisis fine column in the set vice times grit below site	and equal to or more.	
Also, keep in mind that you entered you served 14 victims of Assault:		
Advocacy or Accompaniment to Emergency Medical Care Advocacy or Accompaniment to For	rensic Medical Exam or Forensic Interview Service Unit	s Grid
Assault/Battery Floyd Floyd		



This grid collects the number of victims who receive each type of service, based The column headers of this grid on the county in which the victim resides. are the services you selected. The row headers are the counties. Please report the number of NEW VICTIMS who received each SERVICE below for each county listed for VOCA Q2 (Jan1-Mar31) DUE BY APRIL 20, VAWA/SASP Q1 (Jan1-Mar31) DUE BY APRIL 20. When done, click NEXT at the bottom of the page to proceed. Please remember, the total for each columns in this grid should be less than or equal to the total number of victims for the victimization. The total for the entire grid should be at least at least equal to the total number of victims reported for this victimization. Indicates the number of victims reported for the victimization. Use this number to guide what numbers Also, keep in mind that you entered you served 14 victims of Assault: you enter in the grid. Advocacy or Accompaniment to Emergency Medical Care Advocacy or Accompaniment to Forensic Medical Exam or Forensic Interview Favette The total of the entire grid (all Assault/Battery Flovd columns combined) should never be

The total of each column should be less than or equal to the number of victims reported for the victimization. This agency served 14 sexual assault victim, only 14 or fewer victims could thus receive Advocacy or Accompaniment to Emergency Medical Care.

less than the number of victims reported for the victimization.



The column headers of this grid are the services you selected. The row headers are the counties. This grid collects the number of times each service was provided to EACH victim, based on the county in which the victim resides.

For each service listed below, please report the TOTAL NUMBER OF SERVICE UNITS provided to all <u>NEW VICTIMS</u> of ASL served during VOCA Q2 (Jana-Mar31) DUE BY APRIL 20, VAWA/SASP Q1 (Jana-Mar31) DUE

Note: since one victim could have received multiple services, your TOTAL NUMBER OF SERVICES for each service MAY exceed the total number of NEW VICTIMS served.

Please remember, the total for each column in this grid should be greater than or equal to the corresponding column in the service grid above. For example, if there are a total of 10 victims in the crisis line column on the service grid above, the crisis line column in the service units grid below should equal 10 or more.

Also, keep in mind that you entered you served 14 victims of Assault:

Advocacy or Accompaniment to Emergency Medical Care Advocacy or Accompaniment to Forensic Medical Exam or Forensic Interview

Assault/Battery Floyd

The total of each column should be greater than or equal to the number of victims reported in the matching service column in the Services Grid. Every victim reported in the Services Grid should have at least one service unit reported. For example, if you provided 5 victims with Advocacy or Accompaniment to Emergency Medical Care, then the total for this column should be 5 or greater.

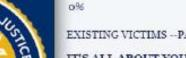
# CJCC Demographic Grids – Collected for New Victims Only

	Note: The number of <u>NEW VICTIMS</u> that users previously entered in the SERVICES grid should match	the number entered in this grid.	8	
COURT	Please remember that you entered we served as victims of Assault:		victims reported for the nould equal this number.	65 or Older Unknown Age
The column headers of these grids are the demographic	GENDER DEMOGRAPHICS: Plesse enter the number of <u>NEW VICTIMS</u> served under each <u>GENDER</u> Note: The number of <u>NEW VICTIMS</u> that were previously entered in the SERVICES grid should match Please remember that you entered you served 14 victims of Assault: <u>Male Female Transpender Unknown Gender</u> Assault/Battery Fayette		The total of EACH ent columns combined) s EQUAL to the number	should be er of victims
categories you selected. The row headers are the counties.	RACE DEMOGRAPHICS: Please enter the number of <u>NEW VICTIMS</u> served under each <u>RACE</u> categor Note: The number of <u>NEW VICTIMS</u> that were previously entered in the SERVICES grid should match Please remember that you entered you served <u>14</u> victims of Assault:	the number entered in this grid.	reported for the victi	
	African American (Black) Asian American Indian/Alnska Native Cau Assault/Battery Fayette Floyd DISAEILITY DEMOGRAPHICS: Piecese enter the number of NEW VICTIMS served under each DISAE Note: The number of <u>NEW VICTIMS</u> that were previously entered in the SERVICES grid should match	EILITY sategory. When finished, click on NEXT to proceed.	re Hawaiian Or Other Pacific Islander Other Race Unknown Race	
	Please remember that you entered you served 14 victims of Assault: Cognitive/Physical/Mental Deef/Hard of Hearing Not Disabled Unknown D Assault/Battery Floyd	Dizability		18

#### Completing Grids – Existing Victims



#### CJCC Grid Selection Page – Existing Victims



Victim Services Statistical Report

EXISTING VICTIMS -- PAGE1

IT'S ALL ABOUT YOUR EXISTING VICTIMS

In this section, you will select which victimizations your agency served during VAWA/SASP Q1 (Jan1-Mar31) DUE BY APRIL 20. The victimizations have been grouped thematically to help break up the grids within this report. We know all agencies do not serve every type of crime victim. Therefore, we have split up the types of victims for crimes against persons into the following categories: (please only select the victimization groupings that apply to you).

Please select the group of EXISTING VICTIMS you served during VAWA/SASP Q1 (Jant-Mar31) DUE BY APRIL 20. You may select more than one grouping.

VIOLENT CRIMES AGAINST A PERSON; Assault, DUI/DWI Crash, Other Vehicular Victimization, Robbery, Violation of Court Order, Kidnapping, Mass Violence (Domestic/International), or Terrorism (Domestic/International)

VIOLENT CRIMES AGAINST CHILDREN: Child Physical Abuse, Child Sexual Abuse, Child Witness to Domestic Violence, Bullying, Child Pornography, or Other Child Abuse

VIOLENT CRIMES AGAINST WOMEN: Domestic Violence, Sexual Assault, Teen Dating Violence, or Stalking

OTHER VIOLENT CRIMES: Adults Molested as Children, Human Trafficking (Sex), Human Trafficking (Labor), Hate Crime, or Other Crime

VIOLENT CRIMES AGAINST ELDERS: Elder Abuse (Financial) or Elder Abuse (Physical)

PROPERTY CRIMES: Arson, Burglary, Larceny, or Identity Theft

Previous Next

Grid selection for Existing Victims follows the same process as new, but does not require demographic data.



#### CJCC Services Page – Existing Victims



The column headers of this grid are the services you selected. The row headers are the victimizations.

AGE4 NUMBER OF EXISTING VICTIMS WHO RECEIVED THAT SERVICE during the: VAWA/SASP Q1 (Jani-Mar31) DUE BY APRIL 20.

mn in this grid should be less than or equal to the total number of victims for this victimization. The total for the entire grid should be at least this victimization.

Advoca Assault DUI/DWI Crash Robbery Kidnapping Mass Violence (Domestic and/or International) Terrorism (Domestic and/or International) Violation of Court Order Other Vehicular Victimization	Each cell in this grid should be less than or equal to the number of victims reported for the victimization.	vices Grid

For each service listed below, please report the TOTAL NUMBER OF SERVICE UNITS provided to those existing victims during; VAWA/SASP Q1 (Jan1-Mar31) DUE BY APRIL 20.

NOTE:Please remember, the total for each column in this grid should be greater than or equal to the corresponding column in the service grid above. For example, if there are a total of 10 victims in the crisis line column on the service grid above, the crisis line column in the service units grid below should equal 10 or more.

	paniment to Emergency Medical Care Advocacy or Accompanin	nent to Forensic Medical Exam or Foren	sic Interview
Assault		۲ <u>ا</u>	
DUI/DWI Crash	Each cell in this grid		
Robbery	J		
Kidnapping	should be greater		Convice Unite Crid
Mass Violence (Domestic and/or International)	Ū		Service Units Grid
Terrorism (Domestic and/or International)	than or equal to the		
Violation of Court Order	matching cell in the		
Other Vehicular Victimization	C C		
	Services grid above.		21
	U U		

### Completing Grids - Underserved Populations





ge to proceed.

This section is broken into 2 parts: one for New Victims and one for Existing Victims. Your New Underserved categories should be based on your New Victims reported. Your Existing Underserved categories should be based on your Existing Victims reported.

	t P
*	I
. 🖉	
	1
	1
1	1
	(

Homeless Immigrants/Refugees/Asylum Seekers Victims with Limited English Proficiency Lesbian, Gay, Bisexual, Transgender, Queer (LGBTQ) Veteran Other (Explain)	Each cell in this grid should be less than or equal to the number of victims reported, whichever new or	
Previous Next	existing.	

The row headers are the underserved categories selected on the previous page.

#### CJCC Statistical Reporting Technical Assistance



#### **Scott Burnett**

Research Analyst, Statistical Analysis Center <u>scott.burnett@cjcc.ga.gov</u>

#### Sagar Rijal

Operations Analyst, Statistical Analysis Center

sagar.rijal@cjcc.ga.gov

#### **Additional VSSR Information**

http://cjcc.georgia.gov/outcome-performance-tools-1



#### **Connect With Us!**



Facebook facebook.com/gacjcc



@gacjcc

LinkedIn

**Criminal Justice Coordinating Council**  Instagram

instagram.com/ga\_cjcc



cjcc.georgia.gov