# NAVIGATING THE NEW MULTI-JURISDICTIONAL DRUG TASK FORCE SEMI-ANNUAL REPORTING TOOL

### Performance Measurement Tool (PMT)

- Please keep in mind that BJA's required Performance Measurement Tool (PMT) data is due 10th of the month following the end of each Quarter.
- Therefore, this Quarter's January 1st March 31st Report is due April 10th.
- As you have done before, please submit Quarterly Report data using assigned User ID and Password and log into: <a href="https://www.bjaperformancetools.org/">https://www.bjaperformancetools.org/</a>

# BJA's Center for Task Force Leadership and Integrity Online Training (CTFLI)

- ALL funded, sworn Task Force Agents and Commanders must complete the CTFLI training within 120 days of grant award acceptance, once during the life of the award, and again once every four years if there are multiple award years.
- Therefore, please ensure that all newly added Commanders and Task Force Agents complete it as soon as possible.
- When all courses are completed, print and save EACH certificate of completion and email all copies to Michelle Anderson.
- If any member has not completed the online training, please do so by May 15<sup>th</sup> at: <a href="http://www.cftli.org/">http://www.cftli.org/</a>
- This training is <u>mandatory</u> to continue receiving JAG funding

# Control Board Meetings

- Please remember that per Byrne Special Condition #20, it is <u>REQUIRED that all DTFs hold a Control Board Meeting at</u> <u>least Quarterly</u> at the minimum.
- Please inform Michelle Anderson of your scheduled meeting date/time with ample notice <u>before</u> your meeting is held.
- Additionally, please submit a list of attendees and written minutes for each meeting to be sent to me as well.
- As a reminder, this Quarter's (Jan 1st-March 31st) Control Board Meeting minutes will be due by April 10th.

#### **Quick Notes**

- For the most part, this is data that you're already collecting, just entered in a different way.
- We built in <u>data validation</u> for most the questions, so you will run into <u>error messages</u> if the data doesn't square.
- □ Data will be reported **semi-annually**.
  - □ January 1-June 30
  - □ July 1-December 31
- See accompanying data dictionary for the definition of specific terms.

### **Basic Information**

Drug Task Force Semi-Annual Report

Edward Byrne Justice Assistance Grant Program Multi-Jurisdictional Drug Task Force Agency (MJTF) Semi-Annual Report Multi-Jurisdictional drug task force agencies awarded grant funds under the Edward Byrne Justice Assistance Grant for Existing Projects are now required to complete and submit reports semi-annually. The reporting periods are: January 1-June 30 and July 1-December 31. The due dates are: July 30 and January 30, respectively. For all of the following questions, please enter data for your entire task force's activities during the reporting period, not just the activities of CJCC-funded personnel. If you have questions about any of the terms, please consult the DTF Semi-Annual Report Data Dictionary. Legal Name of the Organization: Project: Grant Number: (Please use the following format: Bxx-x-xxx)

### Investigation

- Indicate the number of investigations your agency initiated during the reporting period (January 1-June 30; July 1-December 31).
   [NOTE: Investigations initiated prior to the start of the reporting period should not be counted.]
  - Number of Investigation Initiated
  - Number of Assistance-rendered Investigations

# Investigation (Screen Shot)

Drug Task Force Semi-Annual Report

### Arrest Incidents

- Number of Arrest Incidents
  - Street-Level
  - Mid-Level
  - Upper-Level

# Arrest Incidents (Screen Shot)



_
Arrest Incidents
For the following questions, indicate the number of arrests in each category during the past 6 months.
Arrest Incident: An arrest incident is any event where an offender is apprehended and taken into custody. More than one offender may be arrested during an arrest incident.
For the purposes of this report, use the following definitions to determine the arrest incidents level:
Street-level: An arrest incident at this level typically involves persons conducting illicit drug transactions for the purchase or sale of marijuana not to exceed one ounce or \$100 in value or of other illicit drugs (e.g., crack, powder cocaine, methamphetamine, etc.) typically will not exceed one gram. Street level arrest incidents may involve both dealers and illicit drug users.
Mid-level: An arrest incident at this level typically involves persons conducting illicit drug transactions for the purchase or sale of multiple pounds of marijuana and multiple ounces of crack, powder cocaine, and methamphetamine. The value of these transactions can go up to \$1,000 for crack, powder cocaine and methamphetamine and up to \$5,000 for marijuana. Mid-level arrest incidents usually involve drug distributors who may supply both street-level dealers and illicit drug users.
Upper-level: An arrest incident at this level typically involves persons conducting illicit drug transactions for the purchase or sale of hundreds of pounds of marijuana and multiple pounds or kilograms of crack, powder cocaine and methamphetamine. Upper-level arrest incidents typically involve the disruption or dismantling of highly-defined and organized drug trafficking networks.
Number of Arrest Incidents at <u>Street</u> Level
Number of Arrest Incidents at Mid Level
Number of Arrest Incidents at <u>Upper</u> Level
Previou: Next

### People Arrested

- Number of People Arrested
  - Street-Level
  - Mid-Level
  - Upper-Level
- Number of Offenders with Previous Weapons
   Charges within the Past 5 Years
- Number of Offenders with Previous History of Violent Crime within the Past 5 Years

# People Arrested (Screen Shot)

People Arrested
For the following questions, indicate the number of people arrested in each category.
People Arrested: Total number of offenders your DTF arrested in the past 6 months.
For the purposes of this report, use the following definitions to determine the offender level:
Street-level: An individual at this level typically conducts illicit drug transactions that involve the purchase or sale of marijuana not to exceed one ounce or \$100 in value. The purchase or sale of other illicit drugs (e.g., crack, powder cocaine, methamphetamine, etc.) typically will not exceed one gram. Street-level dealers are the primary suppliers of illicit drug abusers.
Mid-level: An individual at this level typically conducts illicit drug transactions that involve the purchase or sale of multiple pounds of marijuana and multiple ounces of crack, powder cocaine, and methamphetamine. The value of these transactions can go up to \$1,000 for crack, powder cocaine and methamphetamine and up to \$5,000 for marijuana. Mid-level drug distributors normally operate within a loosely defined group, and may supply both street-level dealers and illicit drug users.
Upper-level: An individual at this level typically conducts illicit drug transactions that involve the purchase or sale of hundreds of pounds of marijuana and multiple pounds or kilograms of crack, powder cocaine and methamphetamine. An upper-level drug dealer is typically associated with a highly-defined and organized trafficking network.
Number of People Arrested at <u>Street</u> Level
Number of People Arrested at <u>Mid</u> Level
Number of People Arrested at <u>Upper</u> Level
Number of People Arrested with Previous History of Violent Crime within the past 5 years
Number of People Arrested with Previous Weapons Charges within the past 5 years
Previou: Next

#### Validation

- Number of People Arrested at Street, Mid, and/or
   Upper Level should be <u>equal to or greater than</u> the
   Number of Street, Mid, and/or Upper Level Arrests
- Number of offenders with previous weapons
   charges within the past 5 years should be equal to
   or less than the total number of people arrested.
- Number of offenders with history of violent crime charges within the past 5 years should be equal to or less than the total number of people arrested.

#### Offender Data

- Number of Juvenile Offenders
- Number of Adult Offenders

The total number of adult and juvenile offenders should be <u>equal to</u> the number of people arrested

# Offender Data (Screen Shot)





# Drugs that Contribute to Crime in your Service Area

- Drug that Most Contributes to Violent Crime
- Drug that Most Contributes to Property Crime
- Choose only ONE drug for each type of crime
  - Heroin
  - Cocaine
  - Crack
  - Commercial-grade
  - Hydroponic Marijuana
  - Meth (e.g., ICE, Crystal, etc.)
  - Ecstasy/ MDMA

- Prescription Medications (e.g., Oxycodone, Xanax, Vicodin, Lortab)
- Salvia
- Psilocybin
- □ Acid (LSD)
- Other

# Drugs that Contribute to Crime (Screen Shot)

Indicate the drug that MOST contributed to <b>violent crime</b> in your DTF jurisdiction during the past 6 months. (Choose <b>ONLY ONE</b> drug)
C Heroin
C Cocaine
O Crack
C Commercial-grade Marijuana
C Hydroponic Marijuana
○ Meth (e.g.,ICE,Crystal,etc.)
C Ecstasy/ MDMA
C Prescription Medications (e.g.,Oxycodone,Xanax,Vicodin,Lortab)
O Salvia
O Psylocybin
C Acid (LSD)
C Other
Indicate the drug that MOST contributed to <b>property crime</b> in your DTF jurisdiction during the past 6 months. (Choose <b>ONLY ONE</b> drug)
C Heroin
C Cocaine
C Crack
C Commercial-grade Marijuana
O Hydroponic Marijuana
○ Meth (e.g.,ICE,Crystal,etc.)
C Ecstasy/ MDMA
C Prescription Medications (e.g.,Oxycodone,Xanax,Vicodin,Lortab)
C Salvia
C Psylocybin
C Acid (LSD)
○ Other
Previou: Next

# Charges

- Number of Felony Charges
- Number of Misdemeanor Charges
- Number of Non-drug Related Charges

The total number of **charges** should be <u>equal to or</u> <u>greater than</u> the total number of **people arrested**.

# Charges (Screen Shot)

<u>Charges</u>
For the following items, indicate the number of felony and misdemeanor drug-related charges, as well as non-drug related charges brought against the persons your DTF arrested during the past 6 months. Please count the number of charges you filed against each offender you arrested.
Number of Felony Charges
Number of Misdemeanor Charges
Number of <b>Non-Drug Related Charges</b>
Previous Next

### Prosecution (Current Reporting Period)

- Number of Defendants' Cases Accepted for State Prosecution only
- Number of Defendants' Cases Accepted for Federal Prosecution only
- Number of Defendants' Cases Accepted for Both State and Federal Prosecution
- Number of Defendants' Cases Sent Back for Further Investigation
- The sum of the above cases should be <u>equal to or</u> <u>less than</u> the total number of people arrested.

# Current Reporting Period Prosecution (Screen Shot)

<u>Prosecution</u>
For the following items, indicate the number of defendants' cases that have been accepted for state and/or federal prosecution during the past 6 months. Also, indicate the number of cases sent back for further investigation during the past 6 months.
Number of Defendants' Cases Accepted for <u>State Prosecution ONLY</u>
Number of Defendants' Cases Accepted for Federal Prosecution ONLY
Number of Defendants' Cases Accepted for BOTH State & Federal Prosecution
Number of Defendants' Cases Sent Back for Further Investigation
Previou: Next

### Prosecution (Previous Reporting Period)

- Number of Defendants' Cases Accepted for State Prosecution only
- Number of Defendants' Cases Accepted for Federal Prosecution only
- Number of Defendants' Cases Accepted for Both State and Federal Prosecution
- Number of Defendants' Cases Sent Back for Further Investigation
- Please enter "0" for the Jan. 1 to June 30 reporting period, and enter the actual number of cases for the July 1 to Dec. 31 reporting period.

### Prosecution (Previous Reporting Period)

- December data, the cases you started investigations on in the January to June reporting period, 5 cases got accepted for state prosecution only, 1 cases got accepted for federal prosecution only, 2 cases got accepted for both state and federal prosecution, and 0 cases got sent back for further investigation. Then you need to enter the numbers accordingly.
- This only applies to the <u>July-December</u> reporting period. Because the DTF grant runs on a calendar year basis.

# Previous Reporting Period Prosecution (Screen Shot)

Prosecution (Previous Reporting Period)
For the following items, indicate the number of defendants' cases that have been accepted for state and/or federal prosecution during the previous reporting period. Also, indicate the number of cases sent back for further investigation during the previous reporting period.
Please enter "0" to all of the question if you are reporting the data from January 1 - June 30.
Number of Defendants' Cases Accepted for <u>State Prosecution ONLY</u>
Number of Defendants' Cases Accepted for Federal Prosecution ONLY
Number of Defendants' Cases Accepted for BOTH State & Federal Prosecution
Number of Defendants' Cases Sent Back for Further Investigation
Next

### Counties Served

□ Please select **ALL** the counties that your DTF Serves

Counties Served.							
Please select the cour	nties that your DTF serves						
Appling	☐ Candler	□ Dade	☐ Gilmer	☐ Jefferson	☐ Mitchell	☐ Richmond	☐ Troup
☐ Atkinson	☐ Carroll	☐ Dawson	☐ Glascock	☐ Jenkins	☐ Monroe	Rockdale	☐ Turner
☐ Bacon	Catoosa	Decatur	☐ Glynn	☐ Johnson	Montgomery	Schley	☐ Twiggs
☐ Baker	Charlton	DeKalb	Gordon	☐ Jones	Morgan	Screven	Union
☐ Baldwin	Chatham	Dodge	Grady	Lamar	Murray	Seminole	Upson
☐ Banks	Chattahoochee	Dooly	Greene	☐ Lanier	Muscogee	☐ Spalding	☐ Walker
☐ Barrow	☐ Chattooga	Dougherty	Gwinnett	☐ Laurens	☐ Newton	☐ Stephens	☐ Walton
☐ Bartow	☐ Cherokee	Douglas	☐ Habersham	□ Lee	Conee	☐ Stewart	☐ Ware
☐ Ben Hill	Clarke	☐ Early	☐ Hall	Liberty	Oglethorpe	☐ Sumter	■ Warren
☐ Berrien	☐ Clay	Echols	☐ Hancock	Lincoln	Paulding	☐ Talbot	☐ Washington
□ Bibb	☐ Clayton	Effingham	☐ Haralson	Long	Peach	☐ Taliaferro	☐ Wayne
☐ Bleckley	Clinch	☐ Elbert	☐ Harris	☐ Lowndes	Pickens	☐ Tattnall	☐ Webster
☐ Brantley	Cobb	☐ Emanuel	☐ Hart	Lumpkin	☐ Pierce	□ Taylor	☐ Wheeler
☐ Brooks	Coffee	Evans	☐ Heard	☐ Macon	Pike	☐ Telfair	☐ White
☐ Bryan	Colquitt	Fannin	☐ Henry	☐ Madison	Polk	☐ Terrell	☐ Whitfield
□ Bulloch	Columbia	☐ Fayette	☐ Houston	Marion	Pulaski	☐ Thomas	□ Wilcox
☐ Burke	Cook	☐ Floyd	☐ Irwin	☐ McDuffie	Putnam	☐ Tift	☐ Wilkes
☐ Butts	Coweta	Forsyth	☐ Jackson	☐ McIntosh	Quitman	☐ Toombs	☐ Wilkinson
Calhoun	Crawford	Franklin	☐ Jasper	☐ Meriwether	Rabun	☐ Towns	☐ Worth
☐ Camden	Crisp	☐ Fulton	Jeff Davis	☐ Miller	Randolph	☐ Treutlen	
Previou: Nex	t						

# Drugs Seized

#### Please select ALL types of drugs that your DTF has seized

- Heroin
- Cocaine
- Crack
- Commercial-grade
- Hydroponic Marijuana
- Meth (e.g., ICE, Crystal, etc.)
- Ecstasy/ MDMA

- Prescription Medications (e.g., Oxycodone, Xanax, Vicodin, Lortab)
- Salvia
- Psilocybin
- Acid (LSD)
- Other

### Amount of Drugs Seized

- Please enter the amount of drugs seized in grams in each of the counties you served. If you seized none of a particular kind of drug in one county, please put "O." For your convenience, conversion notes are provided below to help you convert ounces, pounds and kilograms into grams.
- $\square$  1 ounce = 28 grams
- $\square$  1 pound = 454 grams
- □ 1 kilogram = 1,000 grams

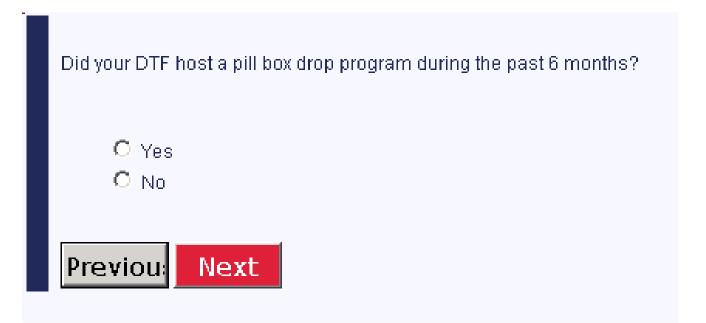
# Amount of Drugs Seized (cont'd)

 Example: Seized Heroin and Cocaine from Appling and Atkinson counties

For the following items	s, enter the amount of drugs seized <u>in <b>gr</b>a</u>	arms in each of the counties you served. If your DTF did not seize any drugs in a particular county, please enter "0."
For your convenience,	conversion notes are provided below to I	help you convert ounces, pounds and kilograms into grams.
1 ounce = 28 grams		
1 pound = 454 grams		
1 kilogram = 1,000 gra	ams	
	Heroin	Cocaine
Appling		
Atkinson		
Previou: Nex	t	

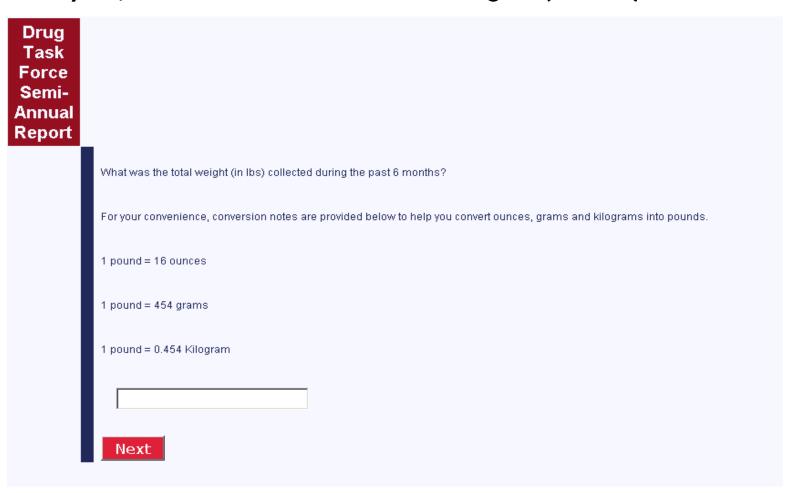
# Pill Box Drop Program

- Do you have a pill box drop program?
  - Yes



# Pill Box Drop Program (cont'd)

□ If yes, what was the total weight (in lbs) collected?



### Undercover Buys

- Does the DTF engage in any undercover buys?
  - Yes
  - No



If yes, how many undercover buys did your DTF conduct in the past 6 months?

How many undercover buys d	fid your DTF conduct this past 6 months?
Previou: Next	

# Undercover Buys Illegal Drugs Units

From the list below, select the drugs you purchased during undercover buys and in which unit you purchased them. For instance, you may have purchased several 1/10 gram bags of heroin during the reporting period. However, the unit at which you purchased those bags was On the following page, you will report the average street price in your area for the unit of drugs you purchased. Heroin □ 1/10 Gram ☐ 1 Gram ☐ 1 Kilogram Cocaine ☐ 1 Gram ☐ 1 Ounce ☐ 1 Kilogram Crack ☐ 1 Rock ☐ 1 Ounce Marijuana (Commercial-grade) ☐ 1 Ounce ☐ 1 Pound Marijuana (High Grade, BC Bud, Sinsemilla, Hydro, etc.) ☐ 1 Ounce ☐ 1 Pound Meth (e.g., ICE, Crystal, etc.) ☐ 1 Gram ☐ 1 Ounce ☐ 1 Kilogram Ecstasy/ MDMA ☐ 1 Tablet ☐ 1 Jar (100 Tablets) Salvia ☐ 1 Ounce Psilocybin ☐ 1/4 Ounce ☐ 1 Ounce ☐ 1 Pound Acid (LSD)

☐ 1 Unit ☐ 1000 Units

Previou: Next

# Undercover Buys Illegal Drug Price

■ Example: DTF bought Heroin in 1/10 gram package and Cocaine in 1 gram package.

During the last 6 mi	onths, what was the s	treet price per unit your DTF paid on average for the drugs you purchased during undercover buys in your specific area? (Not GBI or HIDTA standard values, but the actual street value in your area. If values vary by county, please take the average.)
Heroin	1/10 Gram	
Cocaine	1 Gram	
Previou: Ne	ext	

Not GBI or HIDTA standard values, but the actual street value in your area. If values vary by county, please take the average.

### Undercover Buys Prescription Drugs Units

From the list below, select the drugs you purchased during undercover buys and in which unit you purchased them. For instance, you may have purchased 20 mg pills of Oxycodone during the reporting period. However, the unit at which you purchased those pills was 20 mg.
On the following page, you will report the average street price in your area for the unit of drugs you purchased.
Oxycodone
☐ 10mg Tablet
□ 20mg Tablet
☐ 40mg Tablet
□ 80mg Tablet
Vicodin
☐ 5mg Tablet
☐ 7.5mg Tablet
□ 10mg Tablet
Xanax — —————————————————————————————————
□ 1mg Tablet
☐ 2mg Tablet Lortab
□ 5mg Tablet
□ 7.5mg Tablet
□ 10mg Tablet
Previou: Next

### Undercover Buys Prescription Drugs Price

 Example: DTF bought Oxycodone in 10mg Tablet package, Vicodin in 5mg Tablet package, Xanax in1mg Tablet package.

During the last 6 months, what has been the street price for the prescription drugs below specific to your area? (Not GBI or HIDTA standard values, but the actual street value in your area. If values vary by county, please take the average.)				
Oxycodone	10mg Tablet			
Vicodin	5mg Tablet			
Xanax	1mg Tablet			
Previou: Next				

 Not GBI or HIDTA standard values, but the actual street value in your area. If values vary by county, please take the average.

### Warrants

- How many search warrants did you serve in the past 6 months?
- How many 4<sup>th</sup> amendment searches did you engage in the past 6 months?

Warrants, Seizures and Forfeitures	
How many search warrants did you serve in the past 6 months?	
How many 4th Amendment searches did you engage in the past 6 months?	
Previou: Next	

#### Seizures & Forfeitures

- □ Indicate the number of search warrants your task force served that led to:
  - Drug Seizures
  - Cash Asset Seizures
  - Actionable Intelligence
  - Property Seizures
  - Firearms Seizures
  - Arrests
  - Nothing at All
  - Number of Properties Forfeited
  - Value of Assets Forfeited to the DTF (in dollars)
- Please be sure the total number of search warrants is at least <u>equal to or</u> <u>greater than</u> the total number of warrants served. A single warrant may have lead to more than one of the outcomes above.

# Warrants Outcome (Screen Shot)

Warrants Outcome
For the following questions, indicate the number of warrants your task force served that led to in the past 6 months. (NOTE: Please be sure the total number of warrants is at least equal to or greater than the total number of warrants served. A single warrant may have led to more than one of the outcomes below.)
Number of Search Warrants Led to <b>Drug Seizures</b>
Number of Search Warrants Led to Cash Asset Seizures
Number of Search Warrants Led to <b>Actionable Intelligence</b>
Number of Search Warrants Led to <b>Property Seizures</b>
Number of Search Warrants Led to Firearms Seizures
Number of Search Warrants Led to <b>Arrests</b>
Number of Search Warrants Led to Nothing At All
Previou: Next

#### Interdictions

- Number of Marijuana-growing operations dismantled
- Number of Drug Labs Destroyed
- Number of Drug Trafficking OrganizationsDisrupted
- Number of Drug Trafficking OrganizationsDismantled

# Interdictions (Screen Shot)

<u>Interdictions</u>
For the following questions, indicate the number of drug operations <u>disrupted</u> or <u>dismantled</u> in the past 6 months.
Note: Disrupting includes slowing down or removing one or more components of a drug trafficking operation such that the organization's business operations, product movement, and profits are substantially affected.
Dismantling includes removing all components of a drug trafficking operation by law enforcement.
Number of Marijuana-growing operations dismantled
Number of <b>Drug Labs Destroyed</b>
Number of <b>Drug Trafficking Organizations <u>Disrupted</u></b>
Number of <b>Drug Trafficking Organizations <u>Dismantled</u></b>
Previou: Next

### Open-Air Drug Markets

- Are there any Open-Air Drug Markets in the area that your DTF serves?
  - Yes
  - No

Are there any Open-Air Drug Markets in the area that your DTF serves?

[Open-Air Drug Market: Low-level markets with few barriers to access where illicit drugs are traded and buyers and sellers have to locate one another. There are two types of retail market systems: person-specific (emphasis on social networks to communicate locations and prices with vendors and potential customers) and place-specific (usually operate in geographically well-defined areas at identifiable times)].

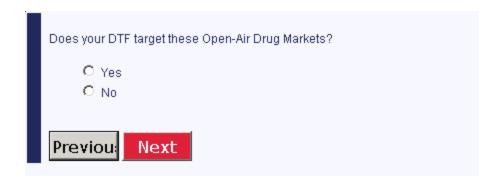
O Yes

O No



## Open-Air Drug Markets (cont'd)

Does your DTF target these Open-Air Drug Markets?



## Open-Air Drug Markets (cont'd)

How many people did your DTF arrest from these Open-Air Drug Markets in the past 6 months?

How many people did your DTF arrest from these Open-Air Drug Mark	rkets in the past 6 months? [NOTE: In the box below, <b>report the number of people arre</b>	sted, not arrest incidents].
Previou: Next		

The number of people arrested from these Open-Air Drug Markets should be equal to or less than the total people arrested by your DTF in the past 6 months.

### Training & Outreach

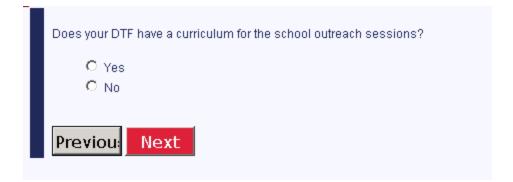
- Indicate the number of individuals and/or groups to which your agency has presented or provided training.
  - Number of Schools
  - Number of Students
  - Number of Civic Groups (e.g., Boys and Girls Club, etc.)
  - Number of Civic Groups Members
  - Number of Community Meetings
  - Number of Community Outreach Sessions

# Training & Outreach (Screen Shot)

Training and Outreach
In this section, indicate the number of individuals and/or groups to which your agency has presented or provided training in the past 6 months.
Number of <b>Schools</b>
Number of <b>Students</b>
Number of <b>Civic Groups</b> (e.g., Boys and Girls Club,etc.)
Number of Civic Groups Members
Number of <b>Community Meetings</b>
Number of Community Outreach Sessions
Previou: Next

#### School Outreach Sessions Curriculum

- Does your DTF have a curriculum for the school outreach sessions?
  - Yes
  - No



If yes, please describe the curriculum. (200 characters MAX)

## K-9 Missions/ Utilization

- Is your agency a K-9 Unit?
  - Yes
  - No
- Please indicate the number of searches conducted and the number of handlers trained.
  - Building Searches
  - School Searches
  - Vehicle Searches
  - Drug-Free WorkplaceSearches
  - Street Sweeps
  - Demos
  - Interdiction and Road Checks

- Bombs / ExplosiveDetection
- Firearms Detection
- Human Scent Detection
- Number of HandlersTrained

# K-9 (Screen Shot)

For the following questions, please indica	ite the number of searches conducted and the number of hand	llers trained in the past 6 months. If you did no	t conduct any of the searches listed below, plea	ise enter "0".
Number of <b>Building Searches</b>				
Number of School Searches				
Number of Vehicle Searches				
Number of Drug-Free Workplace Search	es			
hlumbay of Ptract Curana				
Number of Street Sweeps				
Number of <b>Demos</b>				
Number of Interdiction and Road Checks				
Number of Bombs / Explosive Detection				
Number of Firearms Detection				
Number of <b>Human Scent Detection</b>				
Number of <b>Handlers Trained</b>				
Named of Indianers Trained				
Previou: Next				

# **Confirmation Page**

Confirmation Page
I certify that this annual report is complete and accurate to the best of my knowledge. I understand that by entering my full name and PIN below and submitting the report, it will be considered a final report that represents the work conducted by my agency and that I will no longer able to make changes once it is submitted.
Submitted By:
Title:
C Administrative Assistant C Agent C ASAC C Budget Coordinator C Commander C Deputy C Investigative Assistant C K-9 Handler Corporal C K-9 Handler Deputy C Major C Secretary C Sergent C Other
PIN: (Password to Gain Access to Report)
Previou: Next

#### Final Notes

- The New DTF Reporting Tool will have a <u>summary</u> page that you may print for your records.
- There will be a <u>warning page</u>, so no more clicking submit without being able to make changes.
- The DTF Reporting Tool is a living document. While we will not make large sweeping changes for years to come, there may be minor changes from time to time.

#### SAR

- If you have a personnel change, please make sure that you submit Subgrant Adjustment Requests (SARs) to your assigned Auditor or Grants Specialist
- Please note that all fiscal documents/questions should be directed to Crystal Crews as well.
- Crystal CrewsGrants Specialist

Crystal.Crews@cjcc.ga.gov

404-654-1963

#### Contacts

- Ren Yang Hafner, Operations Analyst, SAC
  - □ 404-654-5692 Office
  - □ 404-657-1957 Fax
  - Ren.Hafner@cjcc.ga.gov
- Michelle Anderson, Planning and Policy Development Specialist
  - 404-657-1962 Office
  - □ 404-657-1957 Fax
  - Michelle.Anderson@cjcc.ga.gov
- Crystal Crews, Grants Specialist
  - 404-657-1963 Office
  - 404-657-1957 Fax
  - Crystal.Crews@cjcc.ga.gov

### Questions

